

THE EVÔLUTION OF FIRE

Kozy Heat's EVO Elevated Burner creates a stunningly realistic fire not yet seen in the gas fireplace industry.





NÔRDIK SERIES Refractory/Panel Options



Black Glass



Herringbone



Black Brick



Ledgestone



Chicago Brick

NÔRDIK SERIES

Nordik 41DV & 36DV Fronts

Nordik 41DV measurements for all fronts are 41-3/8" x 34-3/4" Nordik 36DV measurements for all fronts are 36-3/8" x 32-1/4"



Mission Screen Front in Vintage Bronze



Prairie Screen Vented Front in Black



Prairie Screen Front in Black
Approved for the Komfort Zone Kit Installations Only



Arched Mission Screen Front in Vintage Bronze



Rectangle Screen Vented Front in Black



Full Rectangle Screen Front in Black
Comes in Black, Brushed Stainless, or Antique Copper
Approved for the Komfort Zone Kit Installations Only

HÔRDIK SERIES

Specifications

Model	Nordik 41DV	Nordik 36DV
Height	34-1/2"	32"
Width	40-3/4"	35-3/4"
Back Width	27-1/4"	22-1/4"
Depth	20"	19-1/2"
Weight	235 lbs	215 lbs
Viewing Area	37-5/8" x 29-3/8"	32-5/8" x 26-7/8"
BTU NG High / Low	40,000 / 22,000	35,000 / 18,000
BTU LP High / Low	40,000 / 21,000	35,000 / 18,000
ENERGUIDE P.4 NG / LP	70.84% / 70.94%	70.41% / 71.57%
Steady State NG / LP	72.37% / 71.59%	71.12% / 74.02%
AFUE % NG / LP	72.00% / 72.27%	71.71% / 72.99%
Valve System	IPI	IPI
Fan Kit	Included	Included
Top Light Kit	Included	Included
Ember Bed Light Kit	Included	Included
Screen Front	Required	Required
Media Options	Traditional Log & Birch	Traditional Log & Birch
Horizontal Power Vent	Optional	Optional

Features, Options & Specifications are subject to change.

Each unit factory tested

Certified to ANSI Z21.88 Vented Gas Heaters

Clearances

Model	Nordik 41DV	Nordik 36DV
Minimum height of the fireplace enclosure	76"	72"
Base of the fireplace to ceiling	76"	72"
Fireplace top to ceiling	41-1/2"	40"
Fireplace from stand off brackets	0"	0"
From fireplace corners	1/2"	1/2"
From fireplace front	36"	36"
Fireplace sides to adjacent sidewall	3/4"	3/4"
Fireplace top to ¾" mantel trim	6-1/2"	8"
Mantel 6" deep from fireplace top	10"	11-1/2"

Refer to the installation manuals for complete installation & venting requirements. See additional mantel clearance configurations in the installation manual.

Heat Management Options

Model	Nordik 41DV	Nordik 36DV
Komfort Zone Kit	Optional	Optional

Vent System Approval & Requirements

- RDMTN
- American MetalTM Products (Amerivent)
- Metal Fab™
- OlympiaTM
- ICCTM
- Simpson Dura-Vent™
- Selkirk

Elbows: For each additional 90° elbow used after the first elbow, 3' must be subtracted from the maximum venting allowed. For each additional 45° elbow used after the first elbow, 1½' must be subtracted from the maximum venting allowed.

Note: (2) 45° elbows = (1) 90° elbow.

Nordik 36DV

Approved 4 x 6 venting standard
Approved for Class A/Masonry Chimney conversion kits
Approved for coaxial to colinear 3 x 3 venting

Nordik 41DV

Approved 5 x 8 venting standard Reduces down 4 x 6-5/8 Approved for Class A/Masonry Chimney conversion

Horizontal Terminations

36DV

Minimum: 12" vertical vent pipe + 90° horizontal elbow + termination cap

Maximum: 25' maximum vertical + 90° horizontal elbow + 25' maximum horizonal + termination cap.

41DV

 $\label{eq:minimum: 12} \textbf{Minimum: } 12" \text{ vertical vent pipe} + 6" \text{ vertical vent pipe} + 90° \text{ horizontal elbow} + \text{termination cap} \\ \textbf{Maximum: } 25' \text{ vertical pipe} + 90° \text{ elbow} + 25' \text{ maximum} \\$

horizontal + termination cap

Vertical Terminations

Minimum: 3' + vent cap Maximum: 50' + vent cap

Burn Videos





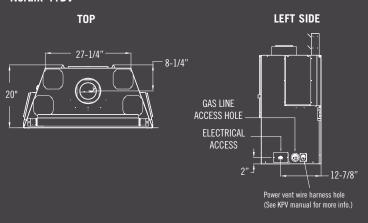
Nordik 41DV

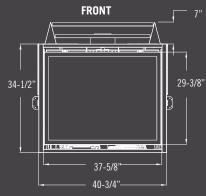
Nordik 36DV

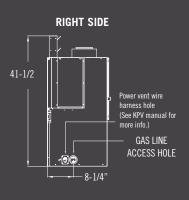
NÔRDIK SERIES

Specifications

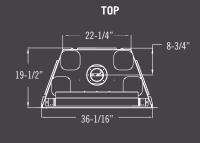
Nordik 41DV

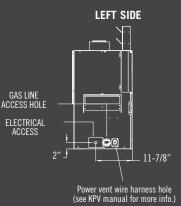


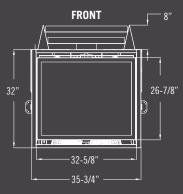


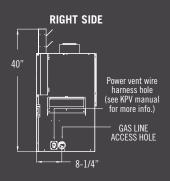


Nordik 36DV









Control Option





The Komfort Kontrol remote gives you the ability to bring comfort and green technology all together into your home. With the Komfort Kontrol remote, all you have to do is decide a comfortable set point temperature on your remote and when the room temperature gets closer to the point you desire, the Komfort Kontrol remote will turn the flames down accordingly! And with our zone heating, you can save energy and enjoy time in the room you use the most by just turning down the central heat, setting your Komfort Kontrol remote, and enjoy your time around the fireplace with friends, family, or just a good book! That way you'll get to have heat where and when you need it while saving energy and money with just a click of the Komfort Kontrol remote!

Remote control features:



Thermostat function



Flame height modulation



Fan speed modulation



Top Light Kit: Modulation Ember Bed: On/Off



IPI to continuous pilot



In order to continually provide the highest quality product available, features/options, specifications, & dimensions are subject to change. Flame appearance and characteristics may be affected by altitude, fuel type, venting configuration, and other factors. Refer to the unit installation manual for complete installation instructions. Installation must conform with local building codes. In some regions it may be possible that this appliance qualifies for an energy rebate. See your local dealer for details regarding promotions and qualifications

Manufactured by Hussong Mfg. Co., Inc. 204 Industrial Park Road, Lakefield, MN 56150 Phone 1-800-253-4904 www.kozyheat.com









For complete information on the Kozy Heat product line, please contact us at:

FOR CALIFORNIA RESIDENTS ONLY

⚠ California Proposition 65 Warning

WARNING: This product can expose you to chemicals including Carbon Monoxide, that is an externally vented by-product of fuel combustion, which is [are] known to the State of California to cause birth defects or other reproductive harm. For more information, visit www.P65Warnings.ca.gov.