



Taking Fire to Great Lengths

With a massive landscape of deep, generous flame among river rocks and white sand or sparkling tumbled glass, Town & Country defines the wide screen category of fireplaces.

The Wide Screen WS54 makes a statement in the largest rooms, with the look of a custom fireplace and breathtaking views of deep, full flames.

PRODUCT FEATURES

- · Clean Face wide screen format
- · Huge ceramic disappearing glass
- · Create your perfect fire inside the firebox with Design-A-Fire
- Integrated Micro-Mesh Safety Screen
- · Overhead LED Interior Lighting
- · Natural gas or propane
- Battery back-up to operate during power outages
- Versatile Installation up to 110 feet from an exterior wall with optional power venting
- · Superior materials and construction
- Full integration with Smart Home Control Systems
- Total square inches of viewing area: 740
- BTU Input NG/LP: 54,900 high, 46,200 low
- Efficiency 26.3% (Based on CPSA P.4.1-15)

Please note: Due to elevation and fuel type, flame characteristics may not be exactly as shown.

FIREBOX PANEL OPTIONS
















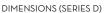


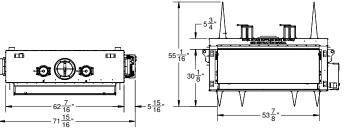


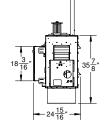




TRANQUILITY BURNER







Weight: 584 lbs.